SIEMENS

Data sheet 3RW4465-6BC34



SIRIUS soft starter Values at 460 V, 50 °C standard: 970 A, 850 hp Inside-delta: 1680 A, 1500 hp 200-460 V AC, 115 V AC Screw terminals !!! Phased-out product !!! Successor is SIRIUS 3RW5, Preferred successor type is >>3RW5558-6HA14<<

General technical data			
product brand name		SIRIUS	
product feature			
 integrated bypass contact system 		Yes	
• thyristors		Yes	
product function			
 intrinsic device protection 		Yes	
 motor overload protection 		Yes	
 evaluation of thermistor motor protection 		Yes	
external reset		Yes	
adjustable current limitation		Yes	
inside-delta circuit		Yes	
product component motor brake output		Yes	
insulation voltage rated value	V	690	
degree of pollution		3, acc. to IEC 60947-4-2	
reference code according to EN 61346-2		Q	
reference code according to DIN 40719 extended according to IEC 204-2 according to IEC 750		G	
Power Electronics			
product designation		Soft starter	
operational current			
• at 40 °C rated value	Α	1 076	
 at 50 °C rated value 	Α	970	
at 60 °C rated value	А	880	
operational current for 3-phase motors at inside-delta circuit			
• at 40 °C rated value	А	1 864	
• at 50 °C rated value	А	1 680	
at 60 °C rated value	А	1 524	
yielded mechanical performance for 3-phase motors			
• at 230 V			
 — at standard circuit at 40 °C rated value 	kW	355	
 — at inside-delta circuit at 40 °C rated value 	kW	630	
• at 400 V			
 — at standard circuit at 40 °C rated value 	kW	630	
— at inside-delta circuit at 40 °C rated value	kW	1 100	
yielded mechanical performance [hp] for 3-phase AC motor at 200/208 V at standard circuit at 50 °C rated value	hp	350	
operating frequency rated value	Hz	50 60	
relative negative tolerance of the operating frequency	%	-10	
relative positive tolerance of the operating frequency	%	10	

annuation valtered at at-ordered attraction to the		200 400
operating voltage at standard circuit rated value	V 0/	200 460
relative negative tolerance of the operating voltage at standard circuit	%	-15
relative positive tolerance of the operating voltage at standard circuit	%	10
operating voltage at inside-delta circuit rated value	V	200 460
relative negative tolerance of the operating voltage at inside-delta circuit	%	-15
relative positive tolerance of the operating voltage at inside-delta circuit	%	10
minimum load [%]	%	8
adjustable motor current for motor overload protection minimum rated value	Α	215
continuous operating current [% of le] at 40 °C	%	115
power loss [W] at operational current at 40 °C during operation typical	W	510
Control circuit/ Control		
type of voltage of the control supply voltage		AC
control supply voltage frequency 1 rated value	Hz	50
control supply voltage frequency 2 rated value	Hz	60
relative negative tolerance of the control supply voltage frequency	%	-10
relative positive tolerance of the control supply voltage frequency	%	10
control supply voltage 1 at AC		
• at 50 Hz rated value	V	115
at 60 Hz rated value	V	115
relative negative tolerance of the control supply voltage at AC at 50 Hz	%	-15
relative positive tolerance of the control supply voltage at AC at 50 Hz	%	10
relative negative tolerance of the control supply voltage at AC at 60 Hz	%	-15
relative positive tolerance of the control supply voltage at AC at 60 Hz	%	10
display version for fault signal		Display
Mechanical data		
width	mm	575
height	mm	780
depth	mm	292
fastening method		screw fixing
mounting position		with vertical mounting surface +/-90° rotatable, with vertical mounting surface +/- 22.5° tiltable to the front and back
required spacing with side-by-side mounting		
• upwards	mm	100
• at the side	mm	5
• downwards	mm	75
wire length maximum	m	500
number of poles for main current circuit		3
Connections/ Terminals		
type of electrical connection		
for main current circuit		busbar connection
for auxiliary and control circuit		screw-type terminals
number of NC contacts for auxiliary contacts		0
number of NO contacts for auxiliary contacts		3
number of CO contacts for auxiliary contacts		1
type of connectable conductor cross-sections for DIN cable lug for main contacts		
• finely stranded		50 240 mm²
stranded stranded		70 240 mm²
type of connectable conductor cross-sections for auxiliary contacts		
		2x (0.5 2.5 mm²)
contacts • solid		2x (0.5 2.5 mm²) 2x (0.5 1.5 mm²)
contacts		2x (0.5 2.5 mm²) 2x (0.5 1.5 mm²)

cables		
• for main contacts		2/0 500 kcmil
 for auxiliary contacts 		2x (20 14)
 for auxiliary contacts finely stranded with core end processing 		2x (20 16)
Ambient conditions		
installation altitude at height above sea level	m	5 000
environmental category		
 during transport according to IEC 60721 		2K2, 2C1, 2S1, 2M2 (max. fall height 0.3 m)
during storage according to IEC 60721		1K6 (only occasional condensation), 1C2 (no salt mist), 1S2 (sand must not get inside the devices), 1M4
during operation according to IEC 60721		3K6 (no formation of ice, no condensation), 3C3 (no salt mist), 3S2 (sand must not get into the devices), 3M6
ambient temperature		
during operation	°C	60
during storage	°C	-25 +80
derating temperature	°C	40
protection class IP on the front according to IEC 60529		IP00
Certificates/ approvals		

Certificates/ approvals

General Product Approval

EMC





Confirmation







Declaration of Conformity

Test Certificates

Marine / Shipping





Special Test Certific-<u>ate</u>







Marine / Shipping

other





Confirmation

UL/CSA ratings		
yielded mechanical performance [hp] for 3-phase AC motor		
• at 200/208 V		
 at inside-delta circuit at 50 °C rated value 	hp	650
• at 220/230 V		
 at standard circuit at 50 °C rated value 	hp	400
 at inside-delta circuit at 50 °C rated value 	hp	750
• at 460/480 V		
 at standard circuit at 50 °C rated value 	hp	850
 at inside-delta circuit at 50 °C rated value 	hp	1 500
contact rating of auxiliary contacts according to UL		B300 / R300
Further information		

Siemens has decided to exit the Russian market (see here).

https://press.siemens.com/global/en/pressrelease/siemens-wind-down-russian-business

Siemens is working on the renewal of the current EAC certificates.

Please contact your local Siemens office on the status of validity of the EAC certification if you intend to import or offer to supply these products to an EAC relevant market (other than the sanctioned EAEU member states Russia or Belarus).

Simulation Tool for Soft Starters (STS)

https://support.industry.siemens.com/cs/ww/en/view/101494917

Information on the packaging

https://support.industry.siemens.com/cs/ww/en/view/109813875

Information- and Downloadcenter (Catalogs, Brochures,...)

Industry Mall (Online ordering system)

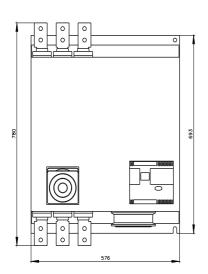
https://mall.industry.siemens.com/mall/en/en/Catalog/product?mlfb=3RW4465-6BC34

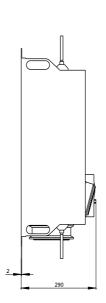
Cax online generator

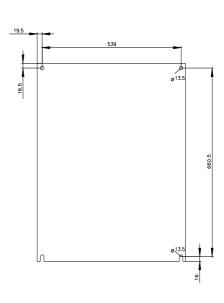
 $\underline{\text{http://support.automation.siemens.com/WW/CAXorder/default.aspx?lang=en\&mlfb=3RW4465-6BC34}$

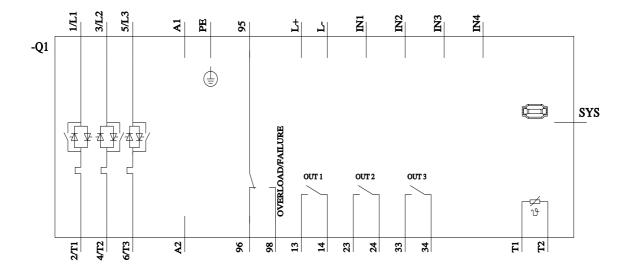
Service&Support (Manuals, Certificates, Characteristics, FAQs,...) https://support.industry.siemens.com/cs/ww/en/ps/3RW4465-6BC34

Image database (product images, 2D dimension drawings, 3D models, device circuit diagrams, EPLAN macros, ...) http://www.automation.siemens.com/bilddb/cax_de.aspx?mlfb=3RW4465-6BC34&lang=en









last modified: 1/16/2022 🖸